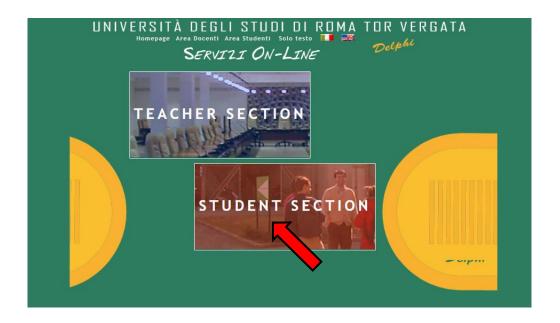

Registration procedure for External (non-Tor Vergata) Students

1. Access Delphi platform (link: https://delphi.uniroma2.it/totem/jsp/index.jsp?language=EN) and click on "Student section".

N.B. Use the flags on top of the screen (click on them) in order to translate the text. Don't use the automatic translator, otherwise registration attempt would fail.



2. Select "CLICI Courses" in section D



3. Select "Registration"



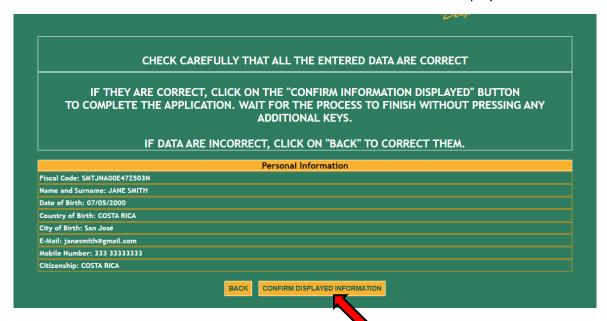
4. Insert your name and surname (Attention! Enter your first and last name in the correct slots). If you have an Italian fiscal code (codice fiscale) you can enter it, if you don't have it, click directly on "Next".

		Delpara versione: test
	Registration	
	9::-	
	Personal Information Registration	
NAME	Jane	
SURNAME	Smith	
SEX	F▼	
FISCAL CODE (If ISSUED BY THE REVALUE AGENCY)		
(IF ISSUED BY THE REVALUE AGENCY)		
	BACK NEXT	
	DACK NEXT	

5. Enter your personal information and click on "Next"

	Registration
	Personal Information Registration
DATE OF BIRTH STATE/PROVINCE OF BIRTH:	97/95/2000 □ EE ▼
(SELECT EE FOR FOREIGN COUNTRY) COUNTRY: FOREIGN CITY OF BIRTH:	COSTARICA V
E-MAIL PHONE NUMBER	janesmith@gmail.com
CITIZENSHIP	COSTA RICA 🗸
	BACK NEXT

6. Check that all the entered information is correct and click on "Confirm displayed information"



7. The system will provide a password and a fiscal code (if you didn't enter it) that will also be sent to your email address



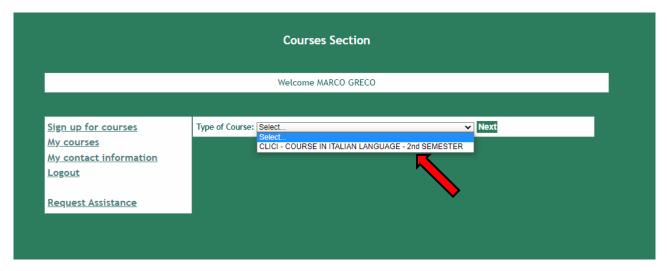
8. You will have to access Delphi again and enter the fiscal code and password provided




9. Select "Sign up for courses"

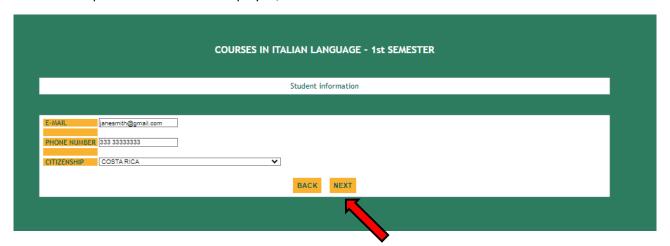


10. Select from the drop-down menu "CLICI - Courses in Italian language - I semester"





12. Your personal data will be displayed, click on "Next"

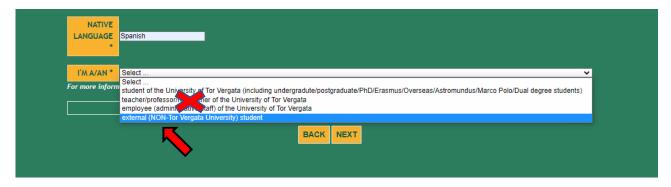


COURSES IN ITALIAN LANGUAGE - 1st SEMESTER					
Mailing address					
ADDRESS	VIA GIACOMO LEOPARDI				
STATE/PROVINCE: (SELECT EE FOR FOREIGN COUNTRY)	RM ▼				
TOWN:	ROME V				
	<u> </u>				
	BACK NEXT				

14. Enter the data of your ID document and click on "Next"



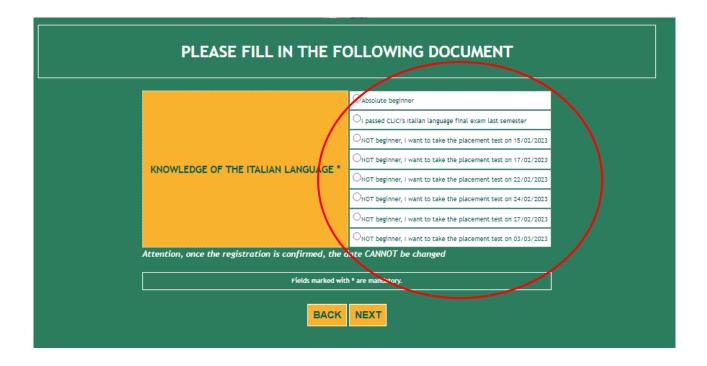
- **15.** Enter your native language and select the correct option: I'm a/an...
 - external (non-Tor Vergata University) student



16. Select the correct option:

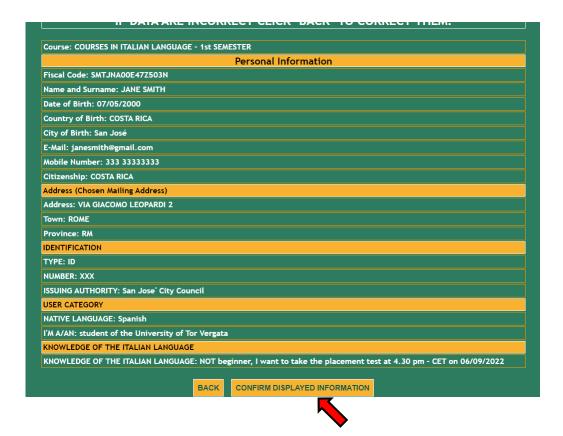
- Absolute beginner (if you have never studied or learned Italian)
- I passed CLICI's Italian language exam last semester
- NOT beginner, I want to take the placement test at (time) CET on gg/mm/yyyy*

Please be reminded that a maximum of 36 students will be admitted to each session. Therefore, if you can't select a date, it may be already booked out. In this case, select another date.



17. Check that all the entered data are correct and click on "Confirm displayed information"

^{*}Updated time and dates of Placement Test are indicated on the CLICI webiste



18. Your subscription has been confirmed.

External students (not enrolled at Tor Vergata) will have to log in on Delphi platform again **two** weeks after the course begins to download the bill and pay the registration fee.

Click on "Print" if you want to download a pdf with the entered data.





THE UNDERSIGNED Surname SMITH		Name JANE	Sex F
Date of Birth 07/05/2000	Country: COSTA RICA (San Jos#)		State/Province of birth EE
Phone Number 333 33333333	E-Mail janesmith@gmail.com		
Address VIA GIACOMO LE	OPARDI 2, ROME (RM)		
		DOCUMENTO	
TIPO DOCUMENTO	DI RICONOSCIMENTO : ID		
NUMERO DI RICONO	OSCIMENTO: XXX		
ENTE CHE HA RILAS	CIATO IL DOCUMENTO: San Jose' City	Council	
		CATEGORIA UTENTE	
LINGUA MADRE: Spa	nish		
	: student of the University of Tor Vergata		

LIVELLO DI COMPETENZA LINGUISTICA (ITALIANO)